





# **WAC6103D-I**

# 802.11ac Dual Radio Dual-optimized Antenna 3x3 Access Point

Most access points on the market are designed with single static radiation pattern and it's typically only support ceiling-mount installation. However, in the real world ceiling-mount deployment is not always feasible for locations such as high ceiling warehouses, fancy ceiling lobbies or atriums. An AP with ceiling-mount pattern installed as wall-mount cannot achieve its best signal coverage and could cause interference. It's no doubt that a Wi-Fi AP with installation flexibility, optimal performance and stylish exterior is a necessity today.

Zyxel's WAC6103D-I is a high performance 3-stream 802.11ac Wi-Fi AP featuring ultra-fast speeds of up to 1.75 Gbps with groundbreaking "Dual-optimized" antenna design. With the innovative adjustable antenna, the WAC6103D-I provides two optimized signal coverage types for either ceiling-mount or wall-mount deployments. Even better, the stylish, ultra-slim industrial design perfectly blends into modern decorations. Choose WAC6103D-I for constant, no-compromise Wi-Fi performance.

#### **Benefits**

# Superior performance with innovative "Dual-optimized" antenna

People without RF expertise may not realize that installing an AP optimized for ceiling-mount as wall-mount may cause the ceiling-mount radiation pattern to interfere with other devices up- or downstairs as well as to deliver signals with shorter-than-expected range for its clients. Designed with the innovative "Dual-optimized" antenna, the WAC6103D-I adapts to both wall-and ceiling-mount installations. Thus, users can switch between the two optimized antenna modes easily to fit either situation. To boost Wi-Fi speeds for your network, the WAC6103D-I is definitely an excellent choice.



Enterprise class 3x3 802.11ac AP supports combined data rates of up to 1.75 Gbps



"Dual-optimized antenna" allows pattern optimization adapting to wall- or ceilingmount installations



Dynamic Channel Selection, Load Balancing and Smart Client Steering ensure optimal wireless experience



Stylish, ultra-slim ID design as the 32 mm height blends perfectly into modern interior decorations



APFlex<sup>™</sup> and Zyxel One Network utilities make deployment simple and fast



Datasheet WAC6103D-I

# Ultra-slim, stylish exterior blends into environments

The WAC6103D-I inherits the stylish honeycomb exterior design of the Zyxel WAC6500 Series; its low-profile white color blends perfectly into most modern decorations. The compact, elegant design makes WAC6103D-I flexible for different decors – it can be as outstanding as understated.

# Streamlined deployment tools save valuable time

WAC6103D-I features APFlex<sup>™</sup> to simplify managed/standalone AP mode configuration and to facilitate integration into network environments automatically so pre-install preparation can be eliminated. The ZWO (Zyxel Wireless Optimizer) Utility also allows IT managers to perform AP planning, coverage detection and wireless health management centrally. ZyMesh is Zyxel's proprietary protocol for creating wireless mesh links for easy configuration, optimized management and enhanced reliability. These user-friendly tools not only save time, but also facilitate faster responses to network issues.

### **Zyxel One Network experience**

Aiming at relieving users from repetitive operations of deploying and managing networks, Zyxel One Network simplifies configuration, management and troubleshooting, allowing users to focus on the business priorities. The Zyxel One Network presents Zyxel One Network Utility (ZON Utility), an easy-to-use tool, designed for instant network setup. Zyxel Smart Connect allows Zyxel networking equipment to be aware of as well as to recognize each other, and thus further facilitate remote network maintenance with one-click functions. The Zyxel One Network redefines network integration across multiple networking products from switch to Wi-Fi AP and to Gateway.

# Optimized wireless experience with advanced feature settings

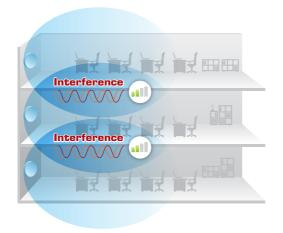
With a range of wireless features, the WAC6103D-I ensures optimized wireless experience for users. Dynamic Channel Selection (DCS) avoids interference of co-channel and overlapping channel at initialization, while Load Balancing enables administrators to limit the number of clients associated with each AP. Smart Client Steering features with Band Select, Signal Threshold and Band Balancing, offering stable, reliable wireless connections. The WAC6103D-I has been certified with industrial-strength WPA2 enterprise protection and features Layer-2 isolation. With these technologies, the WAC6103D-I is capable of delivering consistent, uninterrupted and highly secured wireless access experience to its users.

## **Dual-optimized Antenna**

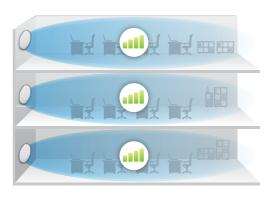
The unprecedented Dual-optimized Antenna is an adjustable internal antenna with "just fit" pattern options optimized for wall- or ceiling-mount that the installation technician can instantly change the antenna pattern simply via the physical antenna switch without booting the device. If needed, administrators can base on their knowhow to perform granular signal optimization per floor plan via software configuration remotely. With the flexibility, the WAC6103D-I can fit for wall-mount or ceiling-mount deployment without the hassles of antenna accessory selection and signal coverage adjustment.

#### **Traditional (Side View)**

Pattern for wall-mount (H-plane, side view)



**Dual-optimized (Side View)** Pattern for wall-mount (H-plane, side view)



### **Traditional (Top View)**

Pattern for wall-mount (E-plane, top view)




## **Dual-optimized (Top View)**

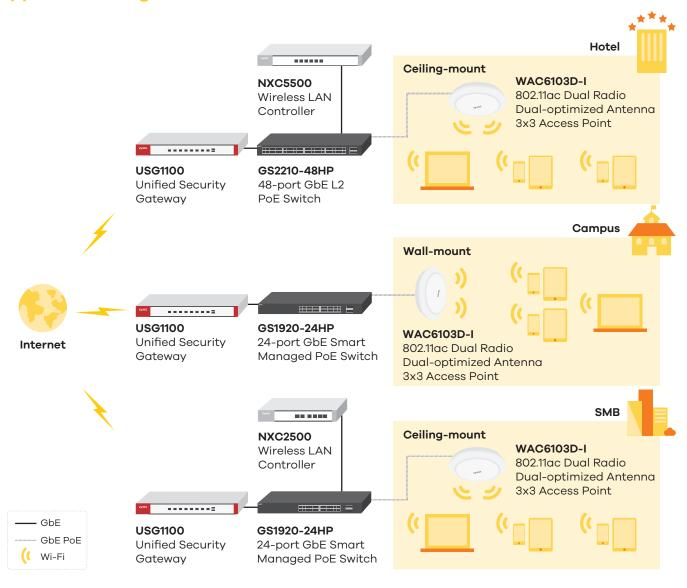
Pattern for wall-mount (E-plane, top view)



### **Robust Hardware**



# **Application Diagram**



# **Specifications**

Model		WAC6103D-I	WAC6103D-I							
Product name		802.11ac Dual Radio Dual-optimized Antenna 3x3 Access Point								
					Main Design					
					Main Design Wireless free		2.4 and 5 GHz			
					Radio	queriey	2			
RF Specifica	itions	2								
Frequency b		2.4 GHz (IEEE 802.11 b/g/n)	5 GHz (IEEE 802.11 a/n/ac)							
,		• USA (FCC): 2.412 to 2.462 GHz	• USA (FCC): 5.15 to 5.25 GHz; 5.725 to 5.850							
		• Europe (ETSI): 2.412 to 2.472 GHz	GHz							
		• Taiwan (TW): 2.412 to 2.462 GHz	<ul> <li>European (ETSI): 5.15 to 5.35 GHz; 5.470 to 5.725 GHz</li> </ul>							
			• Taiwan (TW): 5.15 to 5.25 GHz; 5.725 to 5.850 GHz							
802.11n/ac pi	remium features	• 3x3 Multiple-Input Multiple-Output	t (MIMO) with three spatial streams							
		Maximal Ratio Combining (MRC)								
			<ul><li>20-, 40- and 80-MHz channels</li><li>Packet aggregation: A-MPDU (Tx/Rx), A-MSDU (Tx/Rx)</li></ul>							
		Cyclic Delay diversity (CSD) support								
		Maximum Likelihood Demodulation (MLD) support								
		<ul> <li>Low Density Parity Check (LDPC) s</li> </ul>	support							
Conducted	FCC 11b/g	28								
typical	FCC 11g/n	28								
transmit	FCC 11a	28								
output power	FCC 11n/a (ac)	28								
(dBm)	EU 11b/g	20								
	EU 11g/n	20								
	EU 11a	21								
	EU 11n/a (ac)	26								
Antenna sys		Dual-optimized internal antenna								
Antenna gai	n	<ul><li>Ceiling: 2.4 GHz 3 dBi; 5 GHz 4 dBi</li><li>Wall: 2.4 GHz 4 dBi; 5 GHz 5 dBi</li></ul>								
Support dat	a rate	• 802.11a/g: 6, 9, 12, 18, 24, 36, 48 and 54 Mbps								
		• 802.11b: 1, 2, 5.5 and 11 Mbps								
		<ul> <li>802.11n: up to 450 Mbps in MCS23 (40 MHz)</li> <li>802.11ac: up to 1300 Mbps in MCS9 (80 MHz)</li> </ul>								
Receive sensitivity		Min. Rx sensitivity to -102 dBm								
Interfaces	,									
Number of 10/100/1000M LAN		2 x switch ports	2 x switch ports							
Console port		4-Pin serial								
PoE		Yes								
PoE power draw		12.48 W (802.3at PoE)*								
WLAN Featu	ires									
WLAN maximum throughput		Up to 900 Mbps								
Mesh AP (By License)		Yes								
Mesh AP for multiple SSID with VLAN (through tunnel mode)		Yes								
Fast roamin		Pre-authentication and PMK cachin	ng							
		ses, the inrush current is greater than 802 3af limit.								

<sup>\*</sup> Max. power draw is 12.48 W. In extreme cases, the inrush current is greater than 802.3af limit, thus 802.3at PoE is required.

Model	WAC6103D-I		
Wireless Security			
WEP	Yes		
WPA/WPA2-PSK	Yes		
WPA/WPA2-Enterprise	Yes		
WMM(Wi-Fi certified)	Yes		
Wireless Security			
WLAN access control list	Yes		
EAP types	EAP-TLS, EAP-TTLS, EAP-PEAP, EAP-FAST, EAP-AKA and EAP-SIM		
IEEE 802.1X	Yes		
Number of SSID	16		
Web authentication*	Yes		
MAC filtering	Yes		
Layer-2 isolation	Yes		
RADIUS authentication	Yes		
Microsoft AD authentication*	Yes		
LDAP authentication*	Yes		
MAC authentication*	Yes		
Rogue AP detection	Yes		
Rogue AP containment	Yes		
Network			
IPv6 host	Yes		
VLANs	Yes		
DHCP client	Yes		
QoS			
WMM	Yes		
WMM power save	Yes		
DiffServ marking	Yes		
Management			
ZON Utility	Discovery of Zyxel switches     Centralized and batch contained.     IP configuration.     Device reboot.	figurations	<ul><li>Device factory reset</li><li>Web GUI access</li></ul>
		ssword configuration	<ul> <li>One-click quick association with Zyxel AP Configurator (ZAC)</li> </ul>
Smart Connect	<ul><li>Neighbor device discovery</li><li>One-click remote management access to the neighboring Zyxel devices</li></ul>		
Zyxel AP Configurator	<ul><li>Batch AP configuration</li><li>Batch AP firmware upgrade</li><li>Batch AP profile backup</li></ul>		
Zyxel Wireless Optimizer	<ul><li>Wi-Fi AP planning</li><li>Wi-Fi coverage detection</li><li>Wireless health management</li></ul>		
Standalone AP mode	Yes		
Managed AP mode	Yes		
CLI	Yes		
Web UI	Yes		
SNMP	v2c/v3		

<sup>\*</sup> Supports when working with Zyxel NXC controller

Model		WAC6103D-I	
Others			
Plenum rating		Yes	
Input power		802.3at PoE only (No DC jack)	
MTBF (hr)		1,005,235	
Standard C	Compliance		
Ethernet		<ul> <li>IEEE 802.3</li> <li>IEEE 802.3u</li> <li>IEEE 802.11ab</li> <li>IEEE 802.3au</li> <li>IEEE 802.3az</li> <li>IEEE 802.3at</li> </ul>	
PoE		IEEE 802.3at	
WLAN		<ul> <li>802.11b: DBPSK, DQPSK, CCK</li> <li>802.11g: BPSK, QPSK, 16-QAM, 64-QAM</li> <li>802.11a: BPSK, QPSK, 16-QAM, 64-QAM</li> <li>802.11n: BPSK, QPSK, 16-QAM, 64-QAM</li> <li>802.11ac: BPSK, QPSK, 64-QAM, 256-QAM</li> </ul>	
Certification	ons		
Radio		FCC part 15C, FCC part 15E, ETSI EN 300 328, EN 301 893, LP0002	
EMC		FCC part 15B, EN 301 489-1, EN 301 489-17, EN55022, EN55024, EN61000-3-2/-3, EN60601-1-2, BSMI CNS13438	
Safety		EN 60950-1, IEC 60950-1, BSMI CNS14336-1	
Physical Sp	pecifications		
Item	Dimensions (WxDxH)(mm/in.)	203.9 x 191.7 x 34.7/8.03 x 7.55 x 1.37	
	Weight (g/lb.)	445/0.98	
Packing	Dimensions (WxDxH)(mm/in.)	235 x 246 x 60/9.25 x 9.69 x 2.36	
	Weight (g/lb.)	938/2.07	
Included accessories		Wall/ceiling mount plate	
	Environmental Specifications		
Operating	Temperature	0°C to 50°C/32°F to 122°F	
	Humidity	10% to 90% (non-condensing)	
Storage	Temperature	-40°C to 70°C/-40°F to 158°F	
	Humidity	10% to 90% (non-condensing)	

# **Optional Power Module**

Model	Description
PoE12-HP	802.3af/at PoE Injector

## **Weather-Proof Mounting Option**

#### **Outdoor Enclosure**

People like to enjoy the combination of great view, fresh air and Wi-Fi service when they're outdoors. This weather-resistant enclosure brings the Zyxel indoor AP outdoors to make deployments in places such as parks, campus, poolside or camping yard convenient and affordable. This enclosure allows the AP to be easily mounted on any wall or pole. The durable enclosure is designed to withstand a wide range of temperature from 50°C to -20°C, waterproof the APs with IPX5 rating certified and extend lifespan with the UV stabilized plastic, which makes it the most reliable weatherproof enclosure.



#### **Features**

- Compatible with various APs including unified, cloudmanaged and standalone units
- Wide operating temperature range from 50°C to -20°C
- Compact size easily blends into any environment seamlessly
- UV stabilized plastic extends enclosure lifetime
- Flexible mount design for wall mount, or pole mount installation with pole mount kit (sold separately)
- IPX5 rating makes Zyxel indoor AP weatherproof





Wall mount installation

Pole mount installation

### **Specifications**

Model	Enclosure	
Dimensions (WxDxH)(mm/in.)	238.54 x 249.72 x 86.97/9.39 x 9.83 x 3.42	
Weight (kg/lb.)	0.64/1.4	
Mounting options	Wall, Pole (pole mount kit is sold separately)	
Certified	IPX5	
Adjustability	Swivel +/-40°	
	Tilt +/-15°	

### **Compatibility List**





- NWA1123-ACv2
- NWA5121-N
- NWA5121-NI
- NWA5123-AC
- NAP102
- NWA1123-AC PRO
- WAC6103D-I
- NAP203

### For more product information, visit us on the web at www.zyxel.com

Copyright © 2017 Zyxel Communications Corp. All rights reserved. Zyxel, Zyxel logo are registered trademarks of Zyxel Communications Corp. All other brands, product names, or trademarks mentioned are the property of their respective owners. All specifications are subject to change without notice.









